

Table of Contents

Greetings	3
Reported Incidents	4
Top Reported Fires in 2022	5
10-YearTrends	6
North Dakota Fire Departments	7
Wildland Urban Interface (WUI) Fires	8
Fire Fatalities	9
Incident Data by Department	10

This report has been generated with data provided by local fire departments. Information within this report should not be substituted for final investigative reports.

Questions about the enclosed data should be directed to the North Dakota Insurance Department, Office of the State Fire Marshal.



Greetings

From the Insurance Commissioner



My fellow North Dakotans,

In 2023, the 68th Legislative Assembly approved Senate Bill 2211, moving the Office of the State Fire Marshal to the Insurance Department. This legislation better positioned our state to protect people and property from the hazards associated with fire. The State Fire Marshal's staff are working to better educate communities on how to mitigate fire risks, investigate cases of arson, and inspect buildings and facilities. It's a lot of responsibility, but we're taking the work head-on.

We all succeed when our fire service succeeds and lives are saved.

Jon Godfread

From the State Fire Marshal



Greetings!

The Office of the State Fire Marshal was active in 2022. In recent years, we have seen a decrease in intentionally set fires and total fire incidents, while an increase has occurred in fatalities and dollar losses from fires. With this data, we will be able to analyze how we can best position our educational and investigative resources.

In 2023, with our move to the Insurance Department, we have been actively working to enhance our Community Risk Reduction initiatives to reach all corners of the state and offer more opportunities for fire departments to learn.

This report illustrates reported fire incidents and fatalities for 2022. We hope you join us in using this report as a resource to help guide our state in being the safest in the nation.

was Allon

Doug Nelson

Reported Incidents

North Dakota fire departments reported 51,523 total incidents in calendar year 2022, an increase of 3,282 from the prior year.

Incident Type (Code)	Total #	Total %
Fires (100s)	2,727	5.3%
Explosion (200s)	107	0.2%
Rescue/EMS (300s)	31,801	62.2%
Hazmat (400s)	1,972	3.9%
Service Calls (500s)	3,088	6%
Good Intent (600s)	5,318	10.4%
False Calls/Alarms (700s)	5,744	11.2%
Severe Weather (800s)	54	0.1%
Special Incident (900s)	282	0.6%
Unknown	25	0.1%
TOTAL	51,118	100%

Fire Incidents By incident type									
Туре	Total #								
Structure	912								
Mobile Home	39								
Vehicle	606								
Natural Vegetation	661								
Outside Rubbish	256								
Special Outside	98								
Crops	76								
Other	79								
TOTAL	2,727								

Dollar Loss

Total dollar loss attributed to fire in 2022



On average...





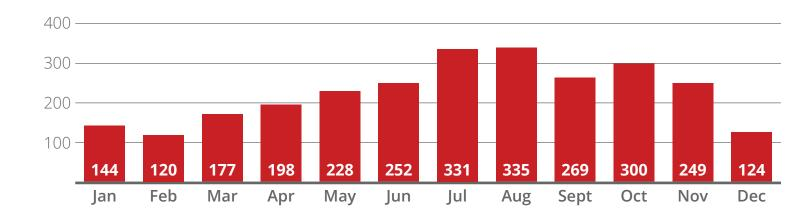


Top Reported Fires in 2022

Type of	Structure	Natural Vegetation	Vehicle	Outside Rubbish	Special Outside Fires
Fire	912	661	606	256	98
		_	_		
Origin	Undetermined	Engine Area, running in gear, wheel area	Outside Area/ other	Open Area, including famland and field	Cooking Area
	14.6%	12.1%	11.9%	11.2%	8.9%
Heat	Undetermined*	Radiated, conducted heat from operating equipment	Spark, ember or flame from operating equipment	Arcing	Heating from powered equipment, other
Sources	999	231	169	159	130

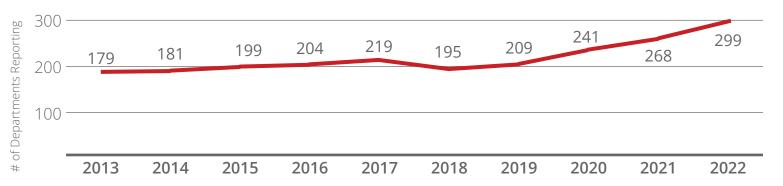
^{*}Undetermined heat sources is a default answer when local fire departments are unable to confidentally identify a source. Instances include fires that spread beyond the room of origin, complex fires and a knowledge gap of reporting systems. The Office of the State Fire Marshal is working to address this by providing educational opportunities, communicating investigation findings and reporting reminders.

Fires by Month

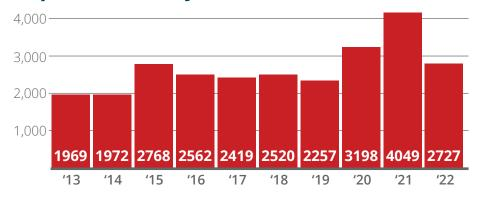


10-Year Trends

Departments Reporting Incidents



Reported Fires by Year



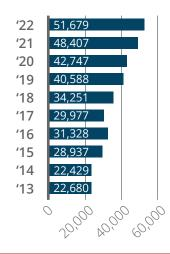
Loss to Fire by Year



Intentionally Set Fires by Year



Incidents by Year

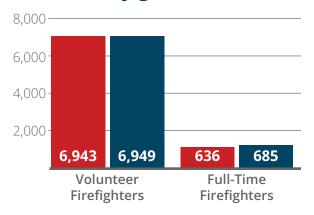


In the past 10 years, reported incidents have increased **56%**

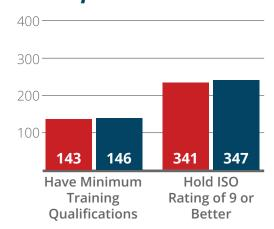
North Dakota Fire Departments



Active Firefighters



Fire Departments



Fire Department Staffing

344All-Volunteer Departments

13
Hybrid Career/Volunteer
Departments

8 Career Departments

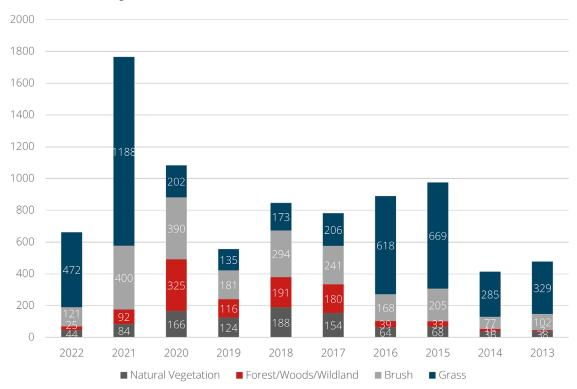
Fire Department Requirements

In 2022, North Dakota had 365 registered fire departments. Two hundred ninety-nine fire departments actively report incidents to the State and Federal systems (National Fire Incident Reporting System). While the Office of the State Fire Marshal has made great strides in increasing fire reporting (up from 195 in 2019), we still have work to do. To help close this gap, the State Fire Marshal notifies fire departments that need to report each year, offers assistance, and provides information on software fire reporting tools made available by the state forestry department. If warranted, Fire Insurance Tax Distribution funds are withheld if a fire department does not comply or show reasonable efforts to comply with reporting requirements. With these initiatives, we expect to continue increasing fire reporting to ensure our data is as accurate and reliable as possible.

For the reporting year 2022, North Dakota had 19 fire departments that did not maintain the minimum level of service required under the North Dakota Century Code. Though it is drastically lower than the 2019 level of 73 departments, ensuring all fire departments certified through the State Fire Marshal maintain the minimum level of service to residents and taxpayers is a priority. Fire departments that do not meet necessary thresholds set by law are notified, and opportunities are offered at no cost to educate local leaders on steps needed to meet state requirements and identify resources within the state to assist them. Failure to comply or engage in efforts to comply may result in the withholding of state funds. The objective is to secure the compliance of 100% of the departments in the state.

Wildland Urban Interface (WUI) Fires


WUI Fires by Year



WUI Fires in 2022

Natural Vegetation fire, other (140)	Forest, Woods or Wildland Fire (141)	Grass Fire (143)	
44	25	121	472

WUI Top Reported Heat Sources



Fire Fatalities

In 2022, North Dakota fire departments reported a total of 19 fatalities due to fire.

Date	Time	City	Type of Property	Fire Origin	Detectors?	Detector Effectiveness
1/10/2022	12:29:00	Fort Yates	undetermined	undetermined	undetermined	undetermined
1/15/2022	2:05:02	Grand Forks	1 or 2 Family Dewelling	1st floor, confined to Room	Yes	Failed to opperate
1/23/2022	3:33	Valley City	1 or 2 Family Dewelling	1st floor, confined to building	undetermined	unknown
1/26/2022	5:00	Fargo	1 or 2 Family Dewelling	1st floor, confined to building	undetermined	unknown
1/26/2022	5:00	Fargo	1 or 2 Family Dewelling	1st floor, confined to building	undetermined	unknown
2/14/2022	12:39	Ray	1 or 2 Family Dewelling	basement, confined to building	Yes	Alerted occupants
2/18/2022	Overnight	Walsh County	Vehicle	Vehicle	N/A	N/A
2/20/2022	13:30:44	Fargo	Multifamily Dewelling	basement, confined to building	Yes	unknown
3/6/2022	0:23:16	Minot	Multifamily Dwewelling	1st floor, confined to Room	Yes	Alerted Occupants
3/23/2022	1:02:00	St. John	Residential	1st floor, confined to building	undetermined	unknown
3/26/2022	4:17:14	Grand Forks	Multifamily Dewelling	3rd floor, confined to room	Yes	Failed to alert occupants
7/20/2022	6:27:59	Richardton	1 or 2 Family Dewelling	1st floor, confined to building	undetermined	unknown
7/29/2022	15:00	Fargo	Vehicle	Vehicle	N/A	N/A
9/21/2022	0:50:00	Devils Lake	1 or 2 Family Dewelling	1st floor, confined to Room	Yes	Undetermined
9/27/2022	16:10:00	Fessenden	1 or 2 Family Dewelling	1st floor, confined to Room	Yes	Occupants failed to Respond
10/27/2022	18:00	Noonan	Residential	Undetermined	undetermined	undetermined
11/18/2022	23:04	Lisbon	1 or 2 Family Dewelling	1st floor, confined to building	undetermined	undetermined
11/18/2022	23:04	Lisbon	1 or 2 Family Dewelling	1st floor, confined to building	undetermined	undetermined
11/23/2022	8:21	Tioga	1 or 2 Family Dewelling	1st floor, fire spread beyond Building	No	N/A

Fire Fatalities by Year

2019	2020	2021	2022
8	9	9	19

NFIRS Group	FDID	Fire Department	100	200	300	400	500	600	700	800	900	Totals
Adama Carreti	01091	East Adams Fire Prot District	9	0	1	0	0	0	0	0	0	10
Adams County	01167	Hettinger Fire Protection District	14	0	2	4	1	5	6	0	0	32
	02074	Dazey Fire Department	0	0	1	0	0	1	0	0	0	2
	02075	Dazey Fire Prot District	1	0	5	0	0	1	0	0	0	7
	02112	Fingal Fire Prot District	3	0	0	0	0	0	0	0	0	3
	02157	Hastings Fire Department	0	0	0	0	0	0	0	0	0	0
	02181	Kathryn Rural Fire Prot District	1	0	7	0	0	0	0	0	0	8
	02210	Litchville Fire Department	0	0	1	0	0	0	0	0	0	1
Barnes County	02261	Nome Fire Prot District	0	0	0	0	0	0	0	0	0	0
barries County	02270	Oriska Fire Department	0	0	0	0	0	0	0	0	0	0
	02312	Sanborn Fire Department	0	0	5	0	0	0	0	0	1	6
	02313	Sanborn Rural Fire Prot District	3	0	11	1	0	1	0	0	0	16
	02323	Sibley Fire Department	0	0	0	0	0	0	0	0	0	0
	02356	Valley City Fire Department	15	0	51	18	9	18	55	1	1	168
	02357	Valley City Rural Fire Protection District	19	0	0	1	0	2	1	0	0	23
	02381	Wimbledon Fire Prot District	2	0	12	0	0	0	0	0	0	14
	03106	Esmond Rural Fire Prot District	8	0	2	0	0	0	0	0	0	10
	03201	Leeds Rural Fire Prot District	7	0	4	3	0	2	0	0	0	16
Damasa Carratu	03212	Maddock Fire Prot District	8	0	1	1	0	0	1	0	0	11
Benson County	03236	Minnewaukan Rural Fire Prot District	6	0	8	3	0	0	0	0	22	39
	03367	Warwick Rural Fire Protection District	5	0	0	1	0	0	0	0	0	6
	03395	Spirit Lake Fire Department	21	0	15	2	0	0	9	0	0	47
Dillings County	04026	Billings County Rural Fire Prot District	18	0	13	3	0	6	9	0	0	49
Billings County	04229	Medora Fire Department	3	0	2	0	1	0	7	0	0	13
	05012	Antler Rural Fire Prot District	1	0	1	0	0	0	0	0	0	2
	05031	Bottineau Fire Department	3	0	0	0	0	0	1	0	0	4
	05032	Bottineau Rural Fire Dept	24	2	8	3	0	5	4	1	0	47
Bottineau County	05198	Lansford Rural Fire District	0	0	0	0	0	0	0	0	0	0
	05325	Souris Rural Fire Prot District	7	0	2	0	0	0	0	0	0	9
	05374	Westhope Rural Fire Prot District	4	0	1	2	0	1	0	0	0	8
	05379	Willow City Fire Prot District	0	0	0	0	0	0	0	0	0	0
	06036	Bowman Fire Department	3	0	3	0	1	3	11	0	0	21
Davissa Cavisti	06037	Bowman Rural Fire Department	9	0	6	0	0	3	0	0	0	18
Bowman County	06294	Rhame Rural Fire Prot District	13	0	2	0	0	1	0	0	0	16
	06316	Scranton Fire Prot District	9	0	0	0	0	0	0	0	0	9
	07033	Bowbells Fire Prot District	2	0	0	0	0	0	0	0	0	2
	07063	Columbus City Fire Department	0	0	0	0	0	0	0	0	0	0
Divideo Courte	07064	Columbus Rural Fire Department	1	0	0	0	0	0	0	0	0	1
Burke County	07206	Lignite Fire Prot District	13	0	3	0	0	0	1	0	0	17

NFIRS Group	FDID	Fire Department	100	200	300	400	500	600	700	800	900	Totals
	07289	Powers Lake Fire Prot District	3	0	0	0	0	0	0	0	0	3
	07399	Portal International Fire Dept	5	0	2	2	0	2	1	0	0	12
	08029	Bismarck Fire Dept	127	13	4,386	144	278	503	773	1	3	6,228
Dundaiah Causah	08030	Bismarck Fire Prot District	52	2	451	23	18	134	107	0	7	794
Burleigh County	08382	Wing Rural Fire Prot District	5	0	1	0	0	1	0	0	0	7
	08401	NDFS	0	0	0	0	0	1	0	0	0	1
	09013	Argusville Fire Prot District	1	0	3	1	0	0	0	0	0	5
	09015	Arthur Rural Fire Protection District	3	0	0	0	0	0	0	0	0	3
	09052	Casselton Fire Departmen	21	0	14	10	3	41	5	0	0	94
	09072	Davenport Rural Fire Prot District	6	0	2	1	1	2	1	0	3	16
	09105	Erie Volunteer Fire Department	0	0	0	0	0	0	0	0	0	0
	09109	Fargo Fire Department	249	33	8,264	679	1,538	1,781	1,841	1	79	14,465
	09142	Grandin Rural Fire Prot District	8	0	18	0	0	11	0	0	0	37
Cass County	09156	Harwood Area Fire & Rescue, Inc	12	0	104	5	0	22	2	0	0	145
Cass County	09172	Horace Rural Fire Prot District	1	0	38	1	1	3	0	0	0	44
	09174	Hunter Volunteer Fire Department	0	0	1	0	0	0	0	0	0	1
	09185	Kindred Community & Rural Fire Protection District	15	1	18	9	0	4	6	2	0	55
	09216	Mapleton Fire Department	3	0	4	2	0	5	1	0	0	15
	09348	Tower City Rural Fire Prot District	7	0	5	0	0	0	2	0	0	14
	09372	West Fargo Fire Department	50	0	1,564	66	223	475	209	0	4	2,591
	09373	West Fargo Rural Fire Dept	20	0	14	1	0	18	2	0	0	55
	09390	Hector International Airport Fire Department	3	0	12	23	1	0	0	0	0	39
	10045	Calvin Fire Prot District	1	0	0	0	0	0	0	0	0	1
	10194	Langdon Fire Department	4	0	4	1	0	0	0	0	0	9
	10195	Langdon Rural Fire Prot District	4	0	3	1	0	1	0	1	0	10
	10234	Milton Rural Fire Prot District	0	0	0	0	0	0	0	0	0	0
Cavalier County	10246	Munich Rural Fire Department	3	0	3	2	0	0	1	0	0	9
Cavaller County	10250	Nekoma Fire Prot District	1	0	2	0	0	0	0	0	0	3
	10271	Osnabrock Fire Department	2	0	0	0	0	1	0	0	10	13
	10272	Osnabrock Rural Fire Prot District	2	0	0	0	0	0	0	0	1	3
	10314	Sarles Rural Fire Prot District	0	0	0	0	0	0	0	0	0	0
	10364	Wales Fire Department	1	0	0	0	1	0	0	0	0	2
	11100	Ellendale Fire Prot District, Inc.	17	0	12	0	2	1	3	1	0	36
Dickey County	11124	Fullerton Fire Prot District	0	0	0	0	0	0	0	0	0	0
	11266	Oakes Fire Department	10	0	5	1	49	0	4	0	0	69
	12007	Ambrose Volunteer Fire Dept	0	0	0	0	0	0	0	0	0	0
Divide County	12069	Crosby Rural Fire Protection District	8	0	4	2	1	3	1	0	0	19
	12263	Noonan Fire District	1	0	1	0	0	0	0	0	0	2
Dunn County	13149	Halliday Rural Fire Prot District	10	0	5	1	0	0	3	0	0	19

NFIRS Group	FDID	Fire Department	100	200	300	400	500	600	700	800	900	Totals
Durin County	13371	West Dunn Fire Prot District	6	0	4	0	2	4	6	0	1	23
Eddy County	14254	New Rockford Fire Department	3	0	1	0	0	0	1	0	0	5
	15148	Hague Fire Prot District	1	0	0	0	0	0	0	0	0	1
Francisco Country	15161	Hazelton Fire Prot District	6	0	0	0	0	1	1	0	0	8
Emmons County	15207	Linton Fire District	13	0	5	4	0	1	2	0	0	25
	15336	Strasburg Fire Prot District	2	0	20	1	0	0	3	0	0	26
	16049	Carrington Fire Department	7	0	11	3	1	8	3	0	1	34
Factor County	16050	Carrington Rural Fire Dept	8	0	0	0	0	8	1	0	0	17
Foster County	16134	Glenfield Rural Fire Prot District	5	0	1	0	0	0	0	0	0	6
	16225	McHenry Rural Fire Department	2	0	0	0	0	0	0	0	0	2
	17020	Central Rural Fire Prot District - Beach	5	0	5	0	3	5	0	1	0	19
Calden Valley County	17021	Beach Fire Department	3	0	5	2	2	4	3	1	0	20
Golden Valley County	17136	Golva Rural Fire Prot District	4	0	0	1	0	0	0	0	0	5
	17318	Sentinel Rural Fire Prot District	2	0	1	0	0	1	0	0	0	4
	18102	Emerado Rural Fire Department	10	0	84	2	1	13	5	0	1	116
	18110	Ferry Township Fire Prot Dist	16	0	51	0	1	5	3	0	0	76
	18141	Grand Forks Fire Department	123	19	4,512	181	232	650	798	0	14	6,529
	18175	Inkster Rural Fire Prot District	0	0	5	0	0	1	0	0	0	6
Grand Forks County	18265	Northwood Fire Prot District	7	0	9	1	0	3	3	0	0	23
	18293	Reynolds Fire Prot District	5	0	3	0	0	0	1	0	0	9
	18343	Thompson Rural Fire Prot District	20	0	24	8	4	12	7	0	0	75
	18394	Grand Forks Airport Fire Department	0	0	1	0	0	0	1	0	0	2
	18400	Larimore Fire Protection District	10	0	4	3	2	4	3	1	1	28
	19051	Greater Carson Rural Fire Prot District	17	0	3	2	0	0	1	0	0	23
Grant County	19057	Cedar Valley Fire Prot Dist	3	0	0	0	0	0	0	0	0	3
Grant County	19099	Elgin Fire Prot District	16	0	5	0	1	0	0	0	0	22
	19253	New Leipzig Rural Fire Prot District	6	0	0	0	0	0	0	0	0	6
	20027	Binford Fire Prot District	0	0	0	0	0	0	0	0	0	0
Griggs County	20065	Cooperstown Fire Department	3	0	3	0	1	0	2	0	0	9
	20066	Cooperstown Rural Fire Dept	14	1	10	1	0	1	0	0	0	27
	21244	Mott Fire Prot District	2	0	2	0	0	1	1	0	0	6
Hettinger County	21252	New England Rural Fire Prot District	19	0	6	3	0	2	3	0	0	33
	21292	Regent Rural Fire Prot District #1	7	0	2	2	0	0	2	0	0	13
	22281	Pettibone Fire Prot Dist	7	0	0	0	0	0	0	0	0	7
Kidder County	22298	Robinson Fire Protection District	0	0	0	0	0	0	0	0	0	0
	22333	Steele Vol Fire District	9	0	21	2	0	7	1	0	0	40
	23178	Jud Rural Fire District	0	0	0	0	0	0	0	0	0	0
	23189	Kulm Volunteer Fire Dept	0	0	1	0	0	0	0	0	0	1
	23192	LaMoure Fire Department	0	0	1	0	0	1	1	0	0	3

NFIRS Group	FDID	Fire Department	100	200	300	400	500	600	700	800	900	Totals
LaMoure County	23193	LaMoure Rural Fire Department	12	0	3	0	0	2	0	0	1	18
	23217	Marion Fire Department	0	0	0	0	0	0	0	0	0	0
	23360	Verona Fire Department	0	0	0	0	0	0	0	0	2	2
	23361	Verona Rural Fire Department	3	0	0	0	0	0	0	0	5	8
	24125	Gackle Fire Protection Dist	5	0	0	2	0	0	0	0	0	7
Logan County	24203	Lehr Fire District	4	0	0	0	0	0	0	0	0	4
	24248	Napoleon Rural Fire Prot District	11	0	3	2	1	1	2	0	0	20
	25009	Anamoose Rural Fire Prot District	8	0	12	0	0	1	2	0	2	25
	25084	Drake Fire Department	9	0	5	0	0	1	2	0	0	17
	25143	Granville Rural Fire Prot District	10	0	5	1	0	1	0	0	0	17
	25349	Towner Fire Department	1	0	1	0	2	1	4	0	0	9
McHenry County	25350	Towner Rural Fire Prot District	7	0	7	0	0	2	0	0	1	17
	25355	Upham Fire Prot District	12	0	0	0	0	2	0	0	0	14
	25358	Velva Fire Department	1	0	2	3	1	0	5	1	0	13
	25359	Velva Rural Fire Prot District	17	0	23	2	1	5	1	0	0	49
	26017	Ashley Fire Prot District	7	0	1	1	0	0	1	1	0	11
McIntosh County	26383	Wishek Fire Prot District	12	0	1	1	3	0	1	0	9	27
	27004	Alexander Rural Fire Prot District	22	0	9	1	2	1	3	1	0	39
	27014	Arnegard Fire Prot District	9	1	49	0	2	4	1	0	1	67
M 1/2	27144	Grassy Butte Rural Fire Prot District	1	0	1	0	1	0	0	0	0	3
McKenzie County	27226	McKenzie County Rural Fire Prot District	18	1	31	1	0	9	0	0	0	60
	27370	Watford City Volunteer Fire Department	48	1	28	17	10	38	68	0	1	211
	27396	Sioux-Yellowstone Rural Fire Prot Dist	1	0	0	0	0	0	0	0	0	1
	28043	Butte Rural Fire Prot District	6	0	8	0	0	0	0	0	0	14
Malaara Carreta Nanth	28128	Garrison Fire Department	0	0	6	2	1	1	5	0	0	15
McLean County North	28129	Garrison Rural Fire Prot District	10	0	16	0	0	3	2	0	0	31
	28220	Max Rural Fire Prot District	8	0	20	0	0	4	0	0	0	32
	28230	Mercer Rural Fire Prot District	6	0	19	0	6	1	0	1	4	37
	28297	Riverdale Fire Department	2	0	0	1	0	0	0	0	0	3
	28352	Turtle Lake Rural Fire Prot District	6	0	3	0	1	0	0	0	0	10
McLean County South	28354	Underwood Fire Prot District	9	0	4	0	0	2	0	1	0	16
	28368	Washburn Fire Department	1	0	1	1	1	0	0	0	8	12
	28369	Washburn Rural Fire Prot District	6	0	6	0	1	2	0	0	7	22
	28380	Wilton Fire Prot District	16	1	44	1	0	0	0	0	0	62
	29025	Beulah Fire Prot District	15	0	16	8	2	2	4	0	1	48
	29135	Golden Valley Rural Fire Prot District	0	0	0	0	0	1	0	0	0	1
	29162	Hazen Fire Department	6	0	15	3	6	8	3	0	0	41
Mercer County	29163	Hazen Rural Fire Department	3	0	0	0	0	0	0	0	0	3
wicheer country	29282	Pick City Municipal Fire Department	1	0	6	0	0	0	0	0	0	7

NFIRS Group	FDID	Fire Department	100	200	300	400	500	600	700	800	900	Totals
	29330	Stanton City Volunteer Fire Department	0	0	0	0	0	0	0	0	0	0
	29331	Stanton Rural Fire Prot District	7	0	1	0	0	0	0	0	0	8
	29388	Zap Rural Fire Prot District	6	0	8	1	2	3	0	0	0	20
	30006	Almont Rural Fire District	4	0	0	0	0	1	0	0	0	5
	30114	Flasher Rural Fire Prot District	12	0	8	0	0	0	1	0	0	21
	30132	Glen Ullin Fire Prot District	12	0	10	2	1	3	8	0	0	36
Morton County	30165	Hebron Fire Prot District	9	0	11	1	0	1	1	0	0	23
	30213	Mandan Fire Department	68	4	2,073	52	65	215	169	1	3	2,650
	30214	Mandan Rural Fire Prot District	35	0	23	3	7	30	10	0	0	108
	30256	New Salem Fire Prot District	15	0	7	3	1	6	1	0	0	33
	31257	New Town Fire Department	6	0	7	3	13	6	13	0	20	68
	31258	New Town Rural Fire Prot District # 3	33	0	43	1	3	13	1	0	6	100
Mountrail County	31276	Parshall Rural Fire Prot District	0	0	1	0	0	0	0	0	0	1
	31328	Stanley Fire Department	3	0	1	6	0	1	3	0	0	14
	31329	Stanley Rural Fire Prot District	18	1	23	6	0	3	0	0	1	52
	32010	Aneta Fire Prot District	3	0	3	0	0	2	2	0	0	10
	32071	Dahlen Rural Fire Department	0	0	0	0	0	0	0	0	0	0
	32191	Lakota Fire Prot District	6	0	11	3	0	5	3	0	0	28
Nelson County	32227	McVille Fire Prot District	1	0	2	0	0	0	1	0	0	4
Neison County	32232	Michigan-Whitman Rural Fire Prot District	2	0	9	0	0	6	1	0	0	18
	32277	Pekin Fire Prot District	1	0	1	0	0	0	0	0	0	2
	32279	Petersburg Fire Prot District	1	0	0	0	0	0	0	0	0	1
	32347	Tolna Rural Fire Prot District	3	0	0	0	0	0	0	0	0	3
Oliver County	33269	Oliver County Rural Fire Prot Dist	9	0	2	1	0	0	0	0	0	12
	34019	Bathgate Fire Department	0	0	0	0	0	0	0	0	0	0
	34055	Cavalier Fire Department	2	0	3	2	0	1	0	7	0	15
	34070	Crystal Rural Fire District	2	0	2	0	0	0	0	0	0	4
Pembina County	34245	Mountain-Thingvalla Fire Prot	2	0	1	0	0	0	0	0	0	3
rembina County	34278	City of Pembina Fire Department	2	0	10	2	0	1	1	0	0	16
	34311	Saint Thomas Rural Fire Prot District	0	0	0	0	0	0	0	0	0	0
	34365	Walhalla Volunteer Fire Department	2	0	11	4	0	0	2	1	0	20
	34366	Walhalla Fire Prot District	5	0	11	3	0	0	0	4	0	23
	35306	Rugby Volunteer Fire Department	3	0	2	1	0	4	3	0	1	14
Pierce County	35307	Rugby Fire Prot District	12	1	10	0	0	3	0	0	0	26
	35384	Wolford Fire Prot District	0	0	0	0	0	0	0	0	0	0
	36078	Devils Lake Fire Department	27	2	52	31	101	36	83	0	25	357
	36079	Devils Lake Rural Fire Departm	26	0	22	7	0	14	5	0	0	74
Dameou County	36095	Edmore Volunteer Fire Department	1	0	1	0	0	0	0	0	0	2
Ramsey County	36096	Edmore Rural Fire Department	0	0	0	0	0	0	0	0	0	0

NFIRS Group	FDID	Fire Department	100	200	300	400	500	600	700	800	900	Totals
	36150	Hampden Fire Department	0	0	0	0	0	0	0	0	0	0
	36332	Starkweather Fire Prot Distric	5	0	10	0	0	1	1	0	0	17
	37103	Enderlin Rural Fire Protection District	0	0	0	0	0	0	0	0	0	0
Danasan Carratur	37120	Fort Ransom Rural Fire Dept	2	0	6	0	0	0	0	0	0	8
Ransom County	37208	Lisbon Fire Department	4	0	9	1	0	5	7	0	0	26
	37209	Lisbon Rural Fire Prot District	10	0	5	0	0	2	2	0	0	19
	38133	Glenburn Rural Fire Prot District	11	0	16	1	0	3	0	0	1	32
Panvilla County	38240	Mohall Fire Department	1	0	5	2	0	3	0	0	1	12
Renville County	38241	Mohall Rural Fire Prot District	2	0	0	2	0	0	2	0	0	6
	38346	Tolley Fire Department	0	0	1	1	0	0	0	0	0	2
	39001	Abercrombie Fire Prot District	1	0	7	0	0	0	0	0	0	8
	39018	Barney Rural Fire Prot District	2	0	1	0	0	0	0	0	0	3
	39058	Christine Fire Prot District	6	0	29	0	0	0	0	0	0	35
	39090	Dwight Rural Fire Prot District	15	0	21	0	0	1	1	2	0	40
	39108	Fairmount Fire Prot District	3	0	0	0	0	0	0	0	0	3
	39145	Great Bend Rural Fire District	5	0	14	0	0	2	0	2	0	23
Diabland Carrets	39151	Hankinson Fire Prot District	1	0	2	0	0	1	1	0	0	5
Richland County	39205	Lidgerwood Rural Fire Prot District	12	0	15	0	3	1	2	0	0	33
	39215	Mantador Fire Prot District	0	0	4	0	0	0	0	0	0	4
	39242	Mooreton Fire Department	0	0	1	0	0	0	0	0	0	1
	39243	Mooreton Fire Prot District	4	0	12	0	0	0	0	0	0	16
	39362	Wahpeton Fire Department	11	2	3	10	5	3	35	2	1	72
	39363	Walcott-Colfax Fire Prot Dist	3	0	32	4	0	5	0	1	0	45
	39387	Wyndmere Rural Fire Prot District	1	0	0	0	0	0	0	0	0	1
	40022	Turtle Mtn Comm Fire Dept	144	2	82	18	83	141	69	1	4	544
	40089	Dunseith Rural Fire Prot District	59	0	14	1	0	1	8	0	1	84
	40247	Mylo Fire Prot District # 1	0	0	0	0	0	0	0	0	0	0
Dalatta Carreto	40301	Rolette City Fire Department	6	0	3	0	1	1	0	0	4	15
Rolette County	40302	Rolette Fire Prot District	6	0	3	0	1	1	0	0	4	15
	40303	Rolla Volunteer Fire Department	2	0	1	1	0	0	0	0	0	4
	40304	Rolla Rural Fire Prot District #4	4	0	0	1	0	0	0	0	0	5
	40310	Saint John Fire Prot District #5	2	0	2	0	0	0	0	0	0	4
	41062	Cogswell Fire Prot District	0	0	1	0	0	0	0	0	0	1
	41119	Forman Rural Fire Prot District	6	0	1	0	2	1	0	0	0	10
Sargent County	41147	Gwinner Fire Prot District	1	0	3	0	0	0	1	0	0	5
	41233	Milnor Fire Prot District	5	0	0	0	0	0	0	0	0	5
	41308	Rutland-Cayuga Fire Prot Dist	2	0	2	0	1	0	0	0	0	5
Sheridan County	42138	Goodrich Rural Fire Prot District	13	0	3	2	7	1	0	0	0	26
Sioux County	43317	Selfridge Rural Fire Prot District	13	0	0	0	0	0	0	0	0	13

NFIRS Group	FDID	Fire Department	100	200	300	400	500	600	700	800	900	Totals
Slope County	44008	Amidon Fire Prot District	8	0	6	1	0	2	0	0	0	17
	45080	Dickinson Fire Department	59	2	858	91	95	121	246	0	0	1,472
	45081	Dickinson Rural Fire Prot District	24	0	9	7	14	210	13	0	2	279
Charle Carrete	45131	Gladstone Consolidated Fire District	9	0	0	1	0	3	0	0	0	13
Stark County	45296	Richardton Fire District	16	0	4	3	0	3	1	0	0	27
	45326	South Heart Fire Prot District	5	0	0	0	0	1	1	0	0	7
	45342	Taylor Rural Fire Prot District	9	0	0	0	0	0	0	0	0	9
Steele County	46113	Finley Fire Prot District	4	0	5	0	0	0	0	1	0	10
Steele County	46171	Hope Fire Prot District	11	0	3	0	0	0	0	0	0	14
	47067	Courtenay Rural Fire Prot District	0	0	0	0	0	0	0	0	0	0
	47176	Jamestown Fire Department	26	1	11	49	25	49	160	0	0	321
	47177	Jamestown Rural Fire District	35	0	6	5	5	13	4	7	0	75
Stutsman County	47184	Kensal Fire Prot District	1	0	8	0	0	0	0	0	0	9
Statesman country	47228	Medina City & Rural Fire Prot District	5	0	7	0	1	2	1	0	0	16
	47283	Pingree Rural Fire Prot District	2	0	0	0	0	0	0	0	0	2
	47337	Streeter Fire Prot District	5	0	1	0	0	0	0	0	0	6
	48046	Cando Fire Department	2	0	2	0	1	1	0	0	0	6
Towner County	48047	Cando Fire Prot District	4	0	2	0	0	2	0	0	0	8
	48098	Egeland Fire Prot District	1	0	0	0	0	0	0	0	0	1
	49044	Buxton Fire Prot District	5	0	32	0	2	2	1	1	0	43
	49127	Galesburg Fire Prot District	0	0	0	0	0	0	0	0	0	0
Traill Country	49158	Hatton Fire Prot District	3	0	42	1	0	2	0	0	0	48
Traill County	49168	Hillsboro Fire Department	2	0	2	0	0	0	0	0	0	4
	49222	Mayville Fire & Rescue Department	3	1	42	4	2	11	3	0	0	66
	49288	Portland Fire Prot District	1	0	11	0	0	1	1	0	0	14
	50002	Adams Rural Fire Prot district	1	0	0	0	0	0	0	0	0	1
	50094	Edinburg Fire Prot District	3	0	2	0	0	1	0	0	0	6
	50107	Fairdale Rural Fire Department	2	0	0	0	0	0	0	0	0	2
	50139	Grafton Volunteer Fire Department	27	0	12	10	2	24	8	0	0	83
	50140	Grafton Fire Prot District	17	0	9	2	0	3	0	0	0	31
	50170	Hoople Rural Fire Prot District	3	0	4	0	0	0	0	0	0	7
Walsh County	50196	Lankin Fire Department	0	0	0	0	0	0	0	0	0	0
	50197	Lankin Rural Fire Department	0	0	0	0	0	0	0	0	0	0
	50239	Minto Rural Fire Prot District	7	0	39	0	1	4	0	0	0	51
	50274	Park River Volunteer Fire Department	4	0	9	4	3	3	2	0	0	25
	50275	Park River Rural Fire Prot District	2	0	0	0	10	0	0	0	0	12
	50284	Pisek Rural Fire Prot District	2	0	0	0	0	3	0	0	0	5

S1041 Burlington Rural Fire Protection District 19 0 101 6 8 8 9 0 0 0 0 0 0 0 0 0	NFIRS Group	FDID	Fire Department	100	200	300	400	500	600	700	800	900	Totals
Mard County		51024	Berthold Fire Prot District	0	0	8	0	0	0	0	0	0	8
Mard County S1082		51041	Burlington Rural Fire Protection District	19	0	101	6	8	8	9	0	0	151
Si1083		51077	Des Lacs Fire Prot District	7	0	9	0	2	0	1	0	0	19
Ward County S1182 Kenmare Fire Department		51082	Donnybrook Rural Fire Prot District	2	0	0	0	0	0	0	0	0	2
Silas Kenmare Rural Fire Protection District 7		51083		0	0	0	1	0	0	0	0	0	1
S1183 Kenmare Rural Fire Protection District 7	Mand Carrets	51182	Kenmare Fire Department	2	0	1	1	0	0	1	0	0	5
S1238	ward County	51183	Kenmare Rural Fire Protection District	7	0	3	1	0	0	0	0	0	11
Sing		51237	Minot Fire Department	104	11	3,282	198	89	247	375	1	3	4,310
Si315 Sawyer Fire Prot District 2		51238	Minot Rural Fire Prot District	33	0	208	25	8	25	21	0	0	320
S1338 Surrey Rural Fire Prot District		51309	Ryder-Makoti Rural Fire Prot District	6	1	3	1	0	1	0	0	0	12
Second S		51315	Sawyer Fire Prot District	2	0	2	0	0	0	0	0	0	4
Second		51338	Surrey Rural Fire Prot District	14	0	10	1	0	1	6	0	0	32
Second		52034	Bowdon Fire Department	1	0	1	0	0	0	0	0	0	2
Second		52035	Bowdon Rural Fire Department	3	0	2	1	1	1	0	0	0	8
S2154	Wells County	52054	Cathay Fire Prot District	0	0	0	0	0	0	1	0	0	1
S2155		52111	Fessenden Fire Prot District	10	0	7	1	0	2	0	0	0	20
S2339 Sykeston Fire Prot District 2		52154	Harvey Volunteer Fire Department	6	0	19	1	2	4	3	1	0	36
Sand Alamo Rural Fire Prot District 8		52155	Harvey Rural Fire Prot Distric	13	0	3	0	0	0	0	0	1	17
Signature Sign		52339	Sykeston Fire Prot District	2	0	0	0	0	0	0	0	0	2
S3146 Grenora Rural Fire Prot District 19 0 7 1 0 0 2 0		53003	Alamo Rural Fire Prot District	8	0	8	2	0	0	2	0	0	20
Signature Sign		53104	Epping Rural Fire Prot District	10	0	29	4	0	5	0	0	0	48
Williams County 53344 Tioga Fire Department 4 0 0 9 1 7 18 0 53345 Tioga Rural Fire Department 22 0 20 2 0 8 0 0 53375 Williston Fire Prot District 1 0 <td></td> <td>53146</td> <td>Grenora Rural Fire Prot District</td> <td>19</td> <td>0</td> <td>7</td> <td>1</td> <td>0</td> <td>0</td> <td>2</td> <td>0</td> <td>0</td> <td>29</td>		53146	Grenora Rural Fire Prot District	19	0	7	1	0	0	2	0	0	29
53345 Tioga Rural Fire Department 22 0 20 2 0 8 0 0		53290	Ray Fire Prot District	9	0	13	2	0	8	2	0	3 0 0 0 0 0 0 0 0 0 0 1	39
53375 Wildrose Fire Prot District 1 0 0 0 0 0 0 0 0 0	Williams County	53344	Tioga Fire Department	4	0	0	9	1	7	18	0	0	39
53376 Williston Fire Department 94 5 4,137 93 141 115 403 5 53377 Williston Rural Fire Prot District #1 36 0 50 9 0 46 21 1 Key Code Incident 100 Fires 200 Explosions 300 Rescue/EMS 400 Hazmat 500 Service Calls 600 Good Intent		53345	Tioga Rural Fire Department	22	0	20	2	0	8	0	0	0	52
Signature Sign		53375	Wildrose Fire Prot District	1	0	0	0	0	0	0	0	0	1
Key Code Incident 100 Fires 200 Explosions 300 Rescue/EMS 400 Hazmat 500 Service Calls 600 Good Intent		53376	Williston Fire Department	94	5	4,137	93	141	115	403	5	8	5,001
100 Fires 200 Explosions 300 Rescue/EMS 400 Hazmat 500 Service Calls 600 Good Intent		53377	Williston Rural Fire Prot District #1	36	0	50	9	0	46	21	1	0	163
200 Explosions 300 Rescue/EMS 400 Hazmat 500 Service Calls 600 Good Intent	Key	Code	Incident										
300 Rescue/EMS 400 Hazmat 500 Service Calls 600 Good Intent		100	Fires										
400 Hazmat 500 Service Calls 600 Good Intent													
500 Service Calls 600 Good Intent													
600 Good Intent													
700 False Calls/Alarms													

800 Severe Weather 900 Special Incident



Safeguarding Promises. Fostering Fairness.

Insurance.ND.gov

Office of the State Fire Marshal

% (701) 328-5555

@ infofm@nd.gov

☑ 600 E Boulevard Ave, Dept. 401 | Bismarck, ND 58505